


WELCOME TO KIRRA HQ	03
LOCATION	06
UNIT DETAILS	09
FLOORPLANS	13
SELECTED FINISHES	15
HIPWOOD PROPERTY GROUP	17
GET IN TOUCH	18



KIRRA HQ

A groundbreaking base of connection and growth, Kirra HQ engenders a vision of enduring success and invigoration. Whatever the industry, this is a collection of striking contemporary workspaces ready to animate your biggest ideas.

Experience a revolution in work-life balance and inspired productivity.



A WORKSPACE THAT STIMULATES SUCCESS

Kirra HQ is a precinct underscored by versatility and potential, purpose-built to mobilise a community of thinkers and visionaries of all trades. Each space balances quality workmanship, modern convenience and ergonomic design to incite positive growth.

Built from the idea of an enlightening social ambience from business to business, this collection of 25 light industrial workspaces introduces a fluid dimension of work culture to the rapidly developing entrepreneurial hub of the southern Gold Coast. Combine this with its close proximity Kirra's sparkling shores and the convenient lifeline of the M1 and you're presented with an undeniable recipe for constant vitalisation.

Each pocket of Kirra HQ is a matchless opportunity for your very own stimulating workspace. With an open canvas adaptable to almost any purpose, realise your full potential in a space ready to evolve with you.


Ground Area 54m² - 102m²

Mezzanine Area 38m² - 87m²

25 Units

Ourimbah Road, Tweed Heads





PERFECTION IN LOCATION

Kirra HQ provides the perfect balance of natural invigoration and convenient connection. Just minutes away from both the sand and the Pacific Motorway, with views outwards to the hinterland, it offers a world of accessibility, simplicity, practicality and consistent inspiration.

2km to Pacific Motorway
2.4km to Gold Coast International Airport
850m to Coolangatta
1.3km to Kirra Beach
3.3km to Tweed Heads Hospital
4.4km to Tweed City Mall
6.5km to Bunnings
64km to Byron Bay

104km to Brisbane

CURRUMBIN COOLANGATTA 05 20 FINGAL HEAD

KIRRA HQ

NEARBY BEACHES

- 02 TALLEBUDGERA BEACH
- 03 PALMBEACH
- 04 ELEPHANT ROCK
- 05 RAINBOW BAY
- 06 SNAPPER ROCKS

PLACES TO EAT + DRINK

- 07 TOMMYSITALIAN
- 08 KIRRA SURF CLUB
- 09 SIBLINGS AT KIRRA
- 10 BASKK AT KIRRA POINT
- 11 BAKED AT ANCOR
- 12 BAREFOOT BARISTA
- 13 LAS PALMAS
- 14 HYMN COFFEE
- 15 NEXT DOOR ESPRESSO

PLACES TO SHOP


- 16 TWEED CITY SHOPPING CENTRE
- 17 STOCKLANDS BURLEIGH
- 18 BUNNINGS TWEED HEADS
- 19 OFFICEWORKS BURLEIGH

TRANSPORT

20 GOLD COAST AIRPORT







RELISH IN MODERNITY

Inspired by natural marvel and built with organic materials - Kirra HQ is a commercial space crafted with a distinct connection to the sand and soil.

Fluid contemporary design

Dual-level commercial spaces

On-site parking

Premium kitchenette and bathroom

Concrete floors

25 industrial spaces from 107m² - 181m²

Manicured alfresco areas

Landscaped gardens

3.6m high roller doors

High clearance tilt panel up to 8.5m



RELISH IN YOUR OWN STYLE

With a variety of sizes and configurations, Kirra HQ offers spaces to suit businesses of all industries and scales. These flexible options provide matchless freedom to tailor and adapt your space to speak the language of your distinct business.







3.6m roller garage door height with regular door access for flexibility

Organic outdoor areas that intertwine work with a natural connection



Minimalist modern design embracing clean lines and fluid geometrics

High ceilings for ample storage and showroom space



KIRRA HQ
GROUND FLOOR



 \mathcal{L}



KIRRA HQ
MEZZANINE LEVEL

n

KIRRA HQ


FINISHES SELECTION - EXTERIOR



TILT PANEL DETAIL CONCRETE WALLS

Engineered Facade Walls.

150mm Thick / Plain Concrete with Surf Mist whites and Concrete greys with seal coat 3 coat paint system tilt panel sand grit paint



TILT PANEL DETAIL CONCRETE WALLS
Engineered Facade Walls.

150mm Thick / Plain Concrete with Surf Mist whites and Concrete greys with seal coat 3 coat paint system tilt panel sand grit paint



ROOFING / FLASHINGS
Stratco / Zinc & Surfmist White / Zincalume Roof
sheeting with Anticon blankett (.55mm thickness) /
Roof Flashings powdercoated bronze light in colour



Main Entry way.

G James or AWS window systems / Surfmist
White or light Bronze colour / Commercial grade
windows & front doors with Louvre Blades on the
Mezzanine areas



GARAGE DOORS COLOUR

2 remotes censored to each unit.

B&D Commercial / Powdercoated Bronze &

Surfmist White / All Roller Doors 3.6m high in

clearance / Electric Roller Doors / All roller doors

are minimum 3.3m in width



EXTERNAL PAINTING (PANELS)

Dulux (External) / Surf Mist White (3 Coat System)

/ 3 Coat wall system to external panels (ACRA TEX

Tilt Panel paint system)



FENCING
Front & Rear Fence
Glass & Co / 50x50 2 batten system
Powdercoated / Bronze / Surfmist White / Battens
are to be screwed to a black powder coated back
frame and post structur



LETTERBOX
Front Entry.
Communal Letter Box / Powdercoated Black
or Bronze



DOOR LIGHTING

Front Entry Door lighting each warehouse.

Colour Bronze / warm white matched to suit exterior colour contrast to the walls



UNIT NUMBERS

Positioned between the garage door and front door.

Custom made lettering / Light Bronze /

Powedercoated Numbers at 500mm in Height

KIRRA HQ

FINISHES SELECTION - INTERIOR



INTERNAL WALL PAINT
Interior Walls, Ceiling.
Dulux Builders White / Builders White General
Walls / Low sheen doors, skirting + Architraves /
Semi Gloss general ceilings / Matte ceilings
*Internal tilt panel walls not painted.



WALL TILE AND SPLASHBACKS
Ground & Office Mezzanine Floors
National Tiles / Matt White 150x25



JOINERY
Kitchen Joinery - GF
Poly Tec Prime Oak/ 2400mm in length
cabinetry on ground floor & mezzanine Area
1800mm in length



FLOOR BOARD
Vinyl flooring to staircase



BENCHTOPS
Kitchen Benchtop
Winter White / Kitchenette areas Stone Bench tops



CARPET GRID TILES

Mezzanine area

Victoria Carpets / Grid carpet tiles / Light Grey

Colour / Commercial Grade



FLOOR TILE

All bathrooms

300mm x600mm 10mm thick to bathroom floors /

Porcelian / Off White in colour



HANDRAIL
Staircase & Balustrade
Steel & Glass Co / All stairs (internal and external)
to comply with AS1428.1-2009 / Balustrade to Stair
case painted White VJ Panelling / 40mm brushed
silver hand rails



FLOOR FINISH

Ground floor internal units

Boral concrete / 32 MPA Concrete strength /

Concrete Burnish Clear sealfinish



BALUSTRADE
Stair case & mezzanine balustrade

 K

BY HIPWOOD PROPERTY GROUP

Hipwood Property Group is a Gold Coast property development group, with a proven track-record for developing commercial properties across the Gold Coast. With this experience, you can enjoy your business space with the peace of mind that it's built to industry-leading standards and thoughtfully designed to enhance your everyday life.

Led by Troy Hipwood, the Hipwood team is united by the core belief that every person, business and brand deserves a place that allows them to become the best version of themselves. Creating the perfect space for you and your team is more than the timber, bricks and nails that hold it together – it's where your biggest ideas find firm footing and your visions transform into a reality before your eyes.











EXPERIENCE THE WORKSPACE REVOLUTION AT KIRRA HQ

Commenced in Q1 2023

Expected completion in Q4 2023

SALES ENQUIRIES

Contact our team to request further information.

Ryan Hipwood 0431 522 763 r.hipwood@coastal.com.au

Harcourts Coastal COMMERCIAL

 X