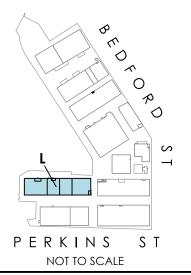
LOCATION PLAN

SCHEDULE OF AREAS

THIS PLAN HAS BEEN PREPARED FOR MARKETING PURPOSES ONLY. INTERESTED PARTIES SHOULD UNDERTAKE THEIR OWN ENQUIRIES AS TO THE ACCURACY OF THE INFORMATION. TOTAL AREA TAKEN FROM REALSERVE SURVEY REF: 31220LM DATED 22/06/2012. 1. DIMENSION ROUNDING MAY RESULT IN AREA DISCREPENCIES.

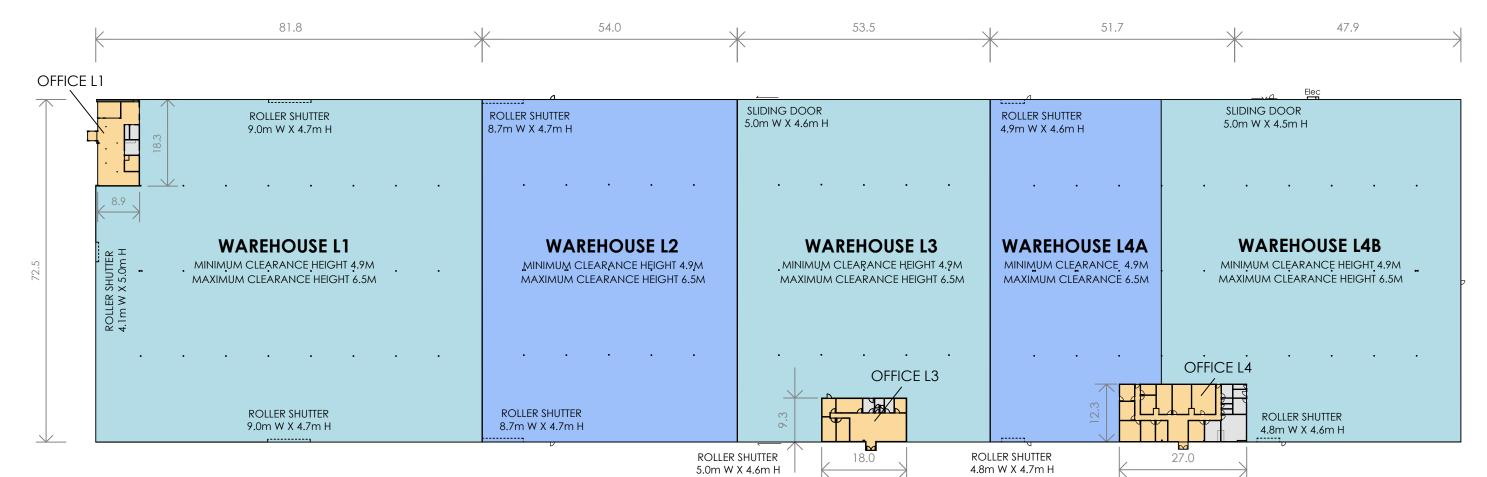




WAREHOUSE L1 5,740.4 m² WAREHOUSE L2 3,914.8 m² WAREHOUSE L3 3,723.2 m² **WAREHOUSE L4A** 2,516.0 m² WAREHOUSE L4B 4,369.7 m² OFFICE L1 167.1m² OFFICE L3 171.4 m² OFFICE L4 334.5 m² 20,937.1 m² **TOTAL AREA**

DISCLAIMER: THIS PLAN HAS BEEN PREPARED FOR MARKETING PURPOSES ONLY. INTERESTED PARTIES SHOULD UNDERTAKE THEIR OWN ENQUIRIES AS TO THE ACCURACY OF THE INFORMATION, AREAS ARE APPROXIMATE AND

DIMENSION ROUNDING MAY RESULT IN AREA DISCREPANCIES.



1 1 1 1 1 1 1 1 SCALE 1:800



PROUDLY OWNED BY



MARKETING DRAWING

WAREHOUSE L, PADC, 25-91 BEDFORD STREET, GILLMAN, SA DATE: 11/02/2021

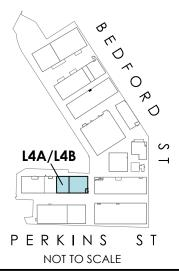
REF: 77560 REV: DRAWN: BR CHECKED: SCALE: 1:800 SHEET:

1 OF 2

Australia | New Zealand Start confident.

Building Measurement Specialist Consulting Land Surveyors 3D Laser Scanning

LOCATION PLAN



SCHEDULE OF AREAS

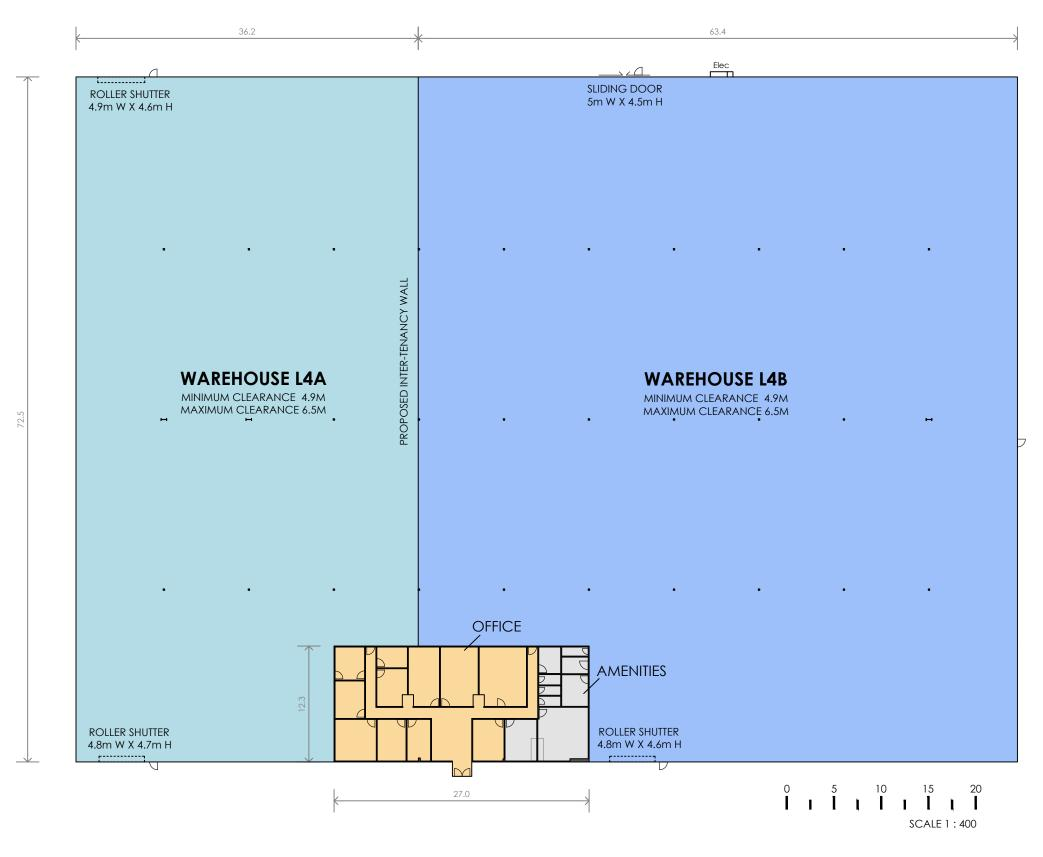
WAREHOUSE L4A 2,516.0 m² WAREHOUSE L4B 4,369.7 m² OFFICE L4 334.5 m² 7,220.2 m² **TOTAL AREA**

DISCLAIMER: THIS PLAN HAS BEEN PREPARED FOR MARKETING PURPOSES ONLY, INTERESTED PARTIES SHOULD UNDERTAKE THEIR OWN ENQUIRIES AS TO THE ACCURACY OF THE INFORMATION. AREAS ARE APPROXIMATE AND DIMENSION ROUNDING MAY RESULT IN AREA DISCREPANCIES.

NOTES:

- THIS PLAN HAS BEEN PREPARED FOR MARKETING PURPOSES ONLY, INTERESTED PARTIES
 SHOULD UNDERTAKE THEIR OWN ENQUIRIES AS TO THE ACCURACY OF THE INFORMATION. TOTAL AREA TAKEN FROM REALSERVE SURVEY REF: 31220LM DATED 22/06/2012.
 2. DIMENSION ROUNDING MAY RESULT IN AREA DISCREPENCIES.







PROUDLY OWNED BY



MARKETING DRAWING

WAREHOUSE L4A/L4B, PADC, 25-91 BEDFORD STREET, GILLMAN, SA DATE: 11/02/2021

REF: REV: 77560 DRAWN: CHECKED: BR SCALE: 1:400 SHEET:

TF

2 OF 2

Australia | New Zealand Start confident.

Building Measurement Specialist Consulting Land Surveyors 3D Laser Scanning

> ph. 08 8294 0704 www.realserve.com.au