

LEGEND

DB - ELECTRICAL DISTRIBUTION BOARD

CW - EXISTING WATER POINT

- 🚫 EX FIRE EXTINGUISHER
- S FHR FIRE HOSE REEL

BLADE SIGNAGE LOCATION

CENTRE ROAD

SIGNAGE AND GRAPHICS

SHOPFRONT:

EXSISTING STANDARD FRAMED GLASS SHOPFRONT TO EXTERNAL TENANCIES. SHOPFRONT DESIGNS GENERALLY MUST BE STRONG IN CONCEPT WITH EFFECTIVE DISPLAY.

CEILINGS:

MAXIMUM TENANCY CEILING HEIGHTS AS PER TENANCY DRAWINGS. NOTE: REFER TO TENANCY PLAN AND SITE INSPECTION TO CONFIRM DETAILS AND SITE SPECIFIC CONTRAINTS

SIGNAGE:

THE MAIN SIGN SHOULD BE LIMITED TO THE TENANTS LOGO OR TRADE NAME AND IS TO BE OF THE HIGHEST STANDARD, REFLECTING THE OVERALL DESIGN OF YOUR TENANCY.

THE MAXIMUM SIGNAGE AND GRAPHIC ZONE TO THE SHOPFRONT IS NOT TO EXCEED 40% AND LETTERING HEIGHTS ARE TO BE BETWEEN 400MM AND 600MM MAXIMUM GENERALLY ALL SIGNS TO THE TENANCY SHOPFRONT SHALL BE THREE-DIMENSIONAL AND INTERNALLY ILLUMINATED.

PROVISION FOR AN EXTERNAL BLADE SIGN EXSISTS. THE ARTWORK TO BOTH SIDES OF THE BLANK SIGN IS TO BE PROVIDED BY THE TENANT TO THE LANDLORDS REQUIREMENTS AND IS SUBJECT TO THE LANDLORDS APPROVAL.

ADDITIONAL HIGH QUALITY GRAPHICS MAY BE USED TO ENHANCE YOUR SHOPFRONT DESIGN.

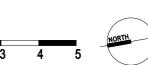
BENTLEIGH STATION RETAIL TENANCY - 02

BENTLEIGH STATION CENTRE ROAD, BENTLEIGH DRAWING TITLE

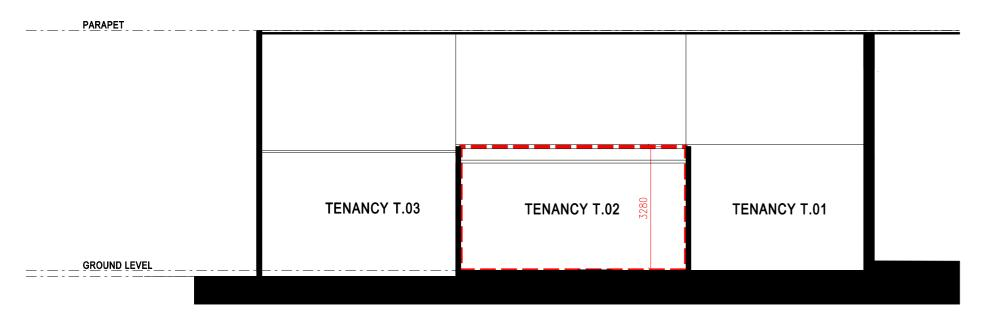
TENANCY PLAN - T.02

scale: @ a1/a3 1:50/100

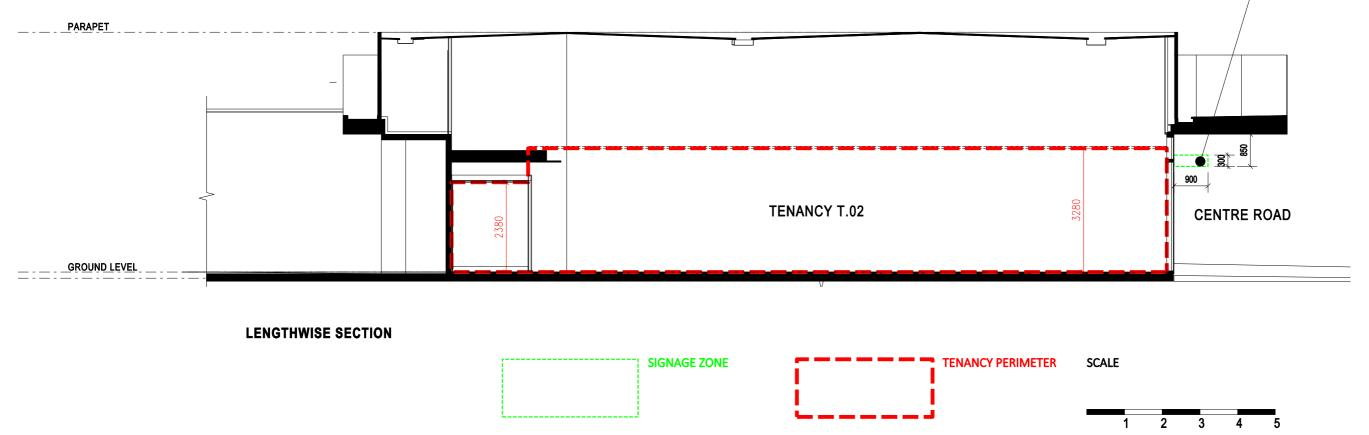
PROJECT No: 2017-02



martino**leah**



CROSS SECTION (from Centre Rd looking to rear of Tenancy)



SIGNAGE AND GRAPHICS

SHOPFRONT:

EXSISTING STANDARD FRAMED GLASS SHOPFRONT TO EXTERNAL TENANCIES. SHOPFRONT DESIGNS GENERALLY MUST BE STRONG IN CONCEPT WITH EFFECTIVE DISPLAY.

CEILINGS: MAXIMUM TENANCY CEILING HEIGHTS AS PER TENANCY DRAWINOS. NOTE: REFER TO TENANCY PLAN AND SITE INSPECTION TO CONFIRM DETAILS AND SITE SPECIFIC CONTRAINTS

SIGNAGE: The main sign should be limited to the tenants Logo or trade name and is to be of the highest standard, reflecting the overall design of your tenancy.

THE MAXIMUM SIGNAGE AND GRAPHIC ZONE TO THE SHOPFRONT IS NOT TO EXCEED 40% AND LETTERING HEIGHTS ARE TO BE BETWEEN 400MM AND 600MM MAXIMUM. GENERALLY ALL SIGNS TO THE TENANCY SHOPFRONT SHALL BE THREE-DIMENSIONAL AND INTERNALLY ILLUMINATED.

PROVISION FOR AN EXTERNAL BLADE SIGN EXSISTS. THE ARTWORK TO BOTH SIDES OF THE BLANK SIGN IS TO BE PROVIDED BY THE TENANT TO THE LANDLORDS REQUIREMENTS AND IS SUBJECT TO THE LANDLORDS APPROVAL.

ADDITIONAL HIGH QUALITY GRAPHICS MAY BE USED TO ENHANCE YOUR SHOPFRONT DESIGN.

PROJECTING 'BLADE' SIGNAGE

BENTLEIGH STATION RETAIL TENANCY - 02

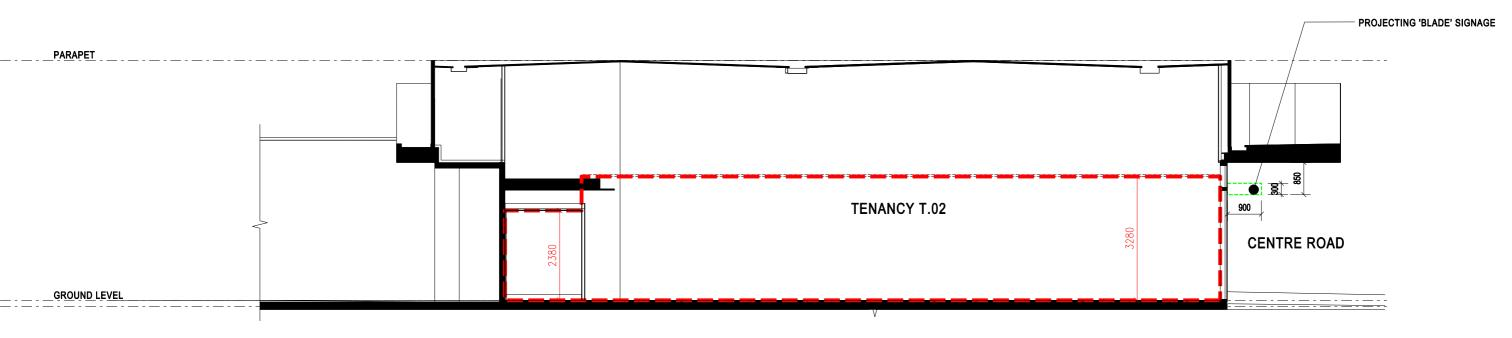
BENTLEIGH STATION CENTRE ROAD, BENTLEIGH DRAWING TITLE

TENANCY 02 -SECTIONS

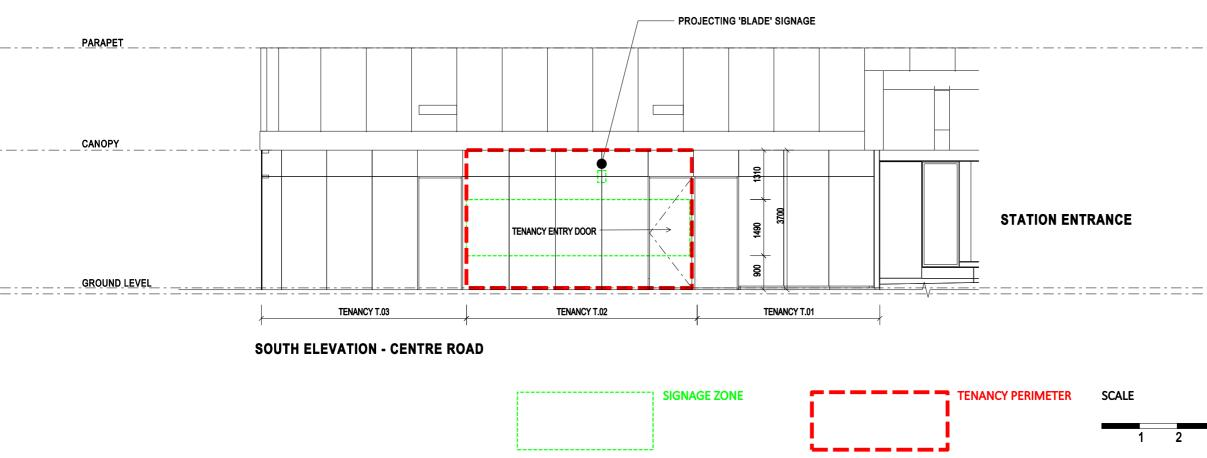
SCALE: @ A1/A3 1:50/100

PROJECT No: 2017-02

martino**leah**



LENGTHWISE SECTION



SIGNAGE AND GRAPHICS

SHOPFRONT:

EXSISTING STANDARD FRAMED GLASS SHOPFRONT TO EXTERNAL TENANCIES. SHOPFRONT DESIGNS GENERALLY MUST BE STRONG IN CONCEPT WITH EFFECTIVE DISPLAY.

CEILINGS:

MAXIMUM TENANCY CEILING HEIGHTS AS PER TENANCY DRAWINGS. NOTE: REFER TO TENANCY PLAN AND SITE INSPECTION TO CONFIRM DETAILS AND SITE SPECIFIC CONTRAINTS

SIGNAGE:

THE MAIN SIGN SHOULD BE LIMITED TO THE TENANTS LOGO OR TRADE NAME AND IS TO BE OF THE HIGHEST STANDARD, REFLECTING THE OVERALL DESIGN OF YOUR TENANCY.

THE MAXIMUM SIGNAGE AND GRAPHIC ZONE TO THE SHOPFRONT IS NOT TO EXCEED 40% AND LETTERING HEIGHTS ARE TO BE BETWEEN 400MM AND 600MM MAXIMUM. GENERALLY ALL SIGNS TO THE TENANCY SHOPFRONT SHALL BE THREE-DIMENSIONAL AND INTERNALLY ILLUMINATED.

PROVISION FOR AN EXTERNAL BLADE SIGN EXSISTS. THE ARTWORK TO BOTH SIDES OF THE BLANK SIGN IS TO BE PROVIDED BY THE TENANT TO THE LANDLORDS REQUIREMENTS AND IS SUBJECT TO THE LANDLORDS APPROVAL.

ADDITIONAL HIGH QUALITY GRAPHICS MAY BE USED TO ENHANCE YOUR SHOPFRONT DESIGN.

BENTLEIGH STATION RETAIL TENANCY - 02

BENTLEIGH STATION CENTRE ROAD, BENTLEIGH DRAWING TITLE

TENANCY 02 -SECTIONS & ELEVATION SCALE: @ A1/A3 PROJECT NG:

1:50/100 2017-02



martino**leah**